



Area/Site Multi-Purpose Luminiare




# mounting versatility






Rotatable upward and downward 90-degrees at 5-degree





Evolve's EAP1 Site luminaire slipfitter mounting option designed for 2 - 3/8" pole or tenons.







### **EAP1150WLSCSARM**

Rotatable upward to 30-degrees at 5-degree increments





## construction

# performance


Interchangealbe Type 3, Type 4 or Type 5 distributions lenses for easy on-site distribution changes. All three optics are included with every unit.

#### Type III Type IV Type V

The **EAP1** is available with three distinct distribution patterns to illuminate a variety of applications. Featuring advanced optics which maximizes target zone illumination with minimal losses at the house-side, reducing light trespass issues. This outstanding optic control simplifies layouts and installations, reduces pole count, energy consumption; lowers installation costs and improves visual acuity.



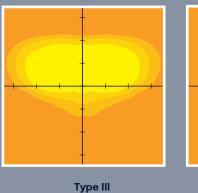


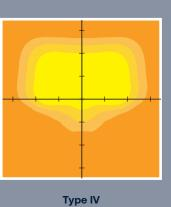


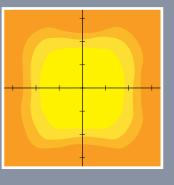
Type 4 Embossed distribution type











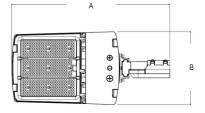
Type V

4 | Evolve® Area/Site Lighting Luminaires EAP1 | 5



EAP1150WLSCSKSF

## ordering



#### **EAP1 SLIPFITTER**

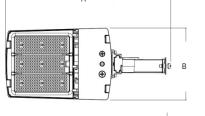
	A	В		
6.	9"	3.0"		
175	mm	76.2mm		
Weight				
EAP1	11.5 lbs (5	5.2 kgs)		



EAP1 11.5 lbs (5.2 kgs)

dimensions

**EAP1 ARM** 





	Α	В	С
С	28.8"	12.5"	6.3"
-	732mm	318mm	160mm

Weight EAP1 11.5 lbs (5.2 kgs)

#### **Stock Ordering Information**

EAP1150WLSCSARM

CATALOG NUMBER	INCLUDES	LUMENS	WATTAGE	CCT	VOLTAGE	DISTRIBUTION	FINISH
EAP1150WLSCSPC	Fixture Head only, with 7-pin PCR and photocontrol	13,032-22,944	85-150	3000K, 4000K, 5000K	120-347V	Type 3, Type 4, Type 5	Dark Bronze
EAP1150WLSCS	Fixture Head only	13,032 - 22,944	85-150	3000K, 4000K, 5000K	120-347V	Type 3, Type 4, Type 5	Dark Bronze
EAP1150WLSCSARM	Arm Mount	13,032 - 22,944	85-150	3000K, 4000K, 5000K	120-347V	Type 3, Type 4, Type 5	Dark Bronze
EAP1150WLSCSKSF	Mast Arm Fitter	13,032 - 22,944	85-150	3000K, 4000K, 5000K	120-347V	Type 3, Type 4, Type 5	Dark Bronze

#### EAP1150WLSCS



#### EAP1150WLSCSPC



EAP1-ARM





EAP1-KSF

### Accessories (ordered separately)

DESCRIPTION	
Field Installed Occupancy and Daylight S	Sensor
Programming Remote for HB03DPR Ser	nsor (Typically one required per site to program the sensors)
Field Installed House Shield	
Flat surface bracket (Wall Mount Access	sory. Compatible with slipfitter mounting only.)
	Field Installed Occupancy and Daylight S Programming Remote for HB03DPR Ser Field Installed House Shield

## mounting & finishing




### ARM MOUNT

Fixture ships with integral arm for ease of installation. Compatible with Evolve drill patterns.



#### EAP1 Arm

for flat surface (wall), square pole mounting (with gasket), round pole mounting for 4" to 5"OD (remove gasket).



#### **EAP1 Slipfitter**

Fits 2-3/8" OD arms Roadway applications.



#### DBT

Dark Bronze Matte Textured

6 | Evolve® Area/Site Lighting Luminaires EAP1 | 7

## Current Lighting Solutions, LLC

701 Millennium Blvd. Greenville, SC 29607

#### www.LED.com

© 2024 HLI Solutions, a division of Current, Inc. All rights reserved. Information and specifications subject to change without notice. All values are design or typical values when measured under laboratory conditions.

07/1/2025 EVO\_EAP1\_brochure\_R02

