Lighting Controls

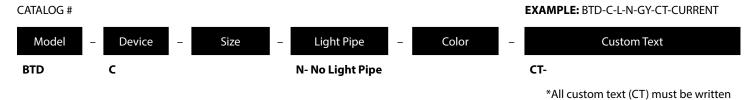
Wall Station Custom Text Order Form CX

Project Name	P(O#	
Contact Name	Compan	y Name	
Contact Phone Number	Shipping Address		
City	State	Zip Cod	de
NOTES			
 Custom Text (-CT) is an option to allow cust button cap based on unique and personali 			
• CT options are unique and will require long	er lead times		
• 8 Character limit. Text requests over 8 character Spaces count towards a character.	acters will be required to be abbreviated		
• Text will be 5pt., Arial Narrow, all caps			
• Red and Black caps will be provided with w	hite text.		
• White, Light Almond, Gray and Ivory caps w	vill be provided with black text.		
• Special characters may be used, however w to the factory. (See special notes field on the	vill require additional internal efforts to define the bottom of this page.)	1-4 Button w/ no Light Pipe	6 Button w/ no Light Pipe
• Pilot light functionality is not supported wi	th Off or Raise/Lower type buttons.		

HOW TO ORDER

- 1. Complete this Custom Text form including your purchase order number and contact information.
- 2. Each -CT, custom button cap request requires a completed Custom Text Order Form. Text will be printed exactly as written, so please write in all capital letters.
- 3. Submit a PO and the form on Oasis. For questions about your order, please contact your Customer Service Rep.
- *Order forms provided to customer service must be in the original editable PDF format. They may NOT be scanned, handwritten, faxed, or photocopied.

Ordering part numbers (CX)



- CX wall stations are are not supported with a light pipe option
- Light Pipte text starts at the light pipe and progresses right
- Non-light pipe text is centered on the button cap

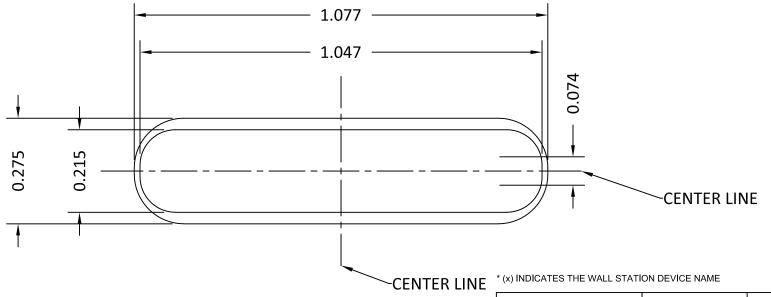
CUSTOMER NOTES:

CUSTOMER APPROVAL: I hereby agree that the spelling, capitalization and arrangement of the text shown on the attached Custom Text order is correct and release for manufacturing without further review. Signature _ _Date __



in **all caps**

BTD-C-L-N-(x)-CT-



*PRINTED PART NO.	BUTTON PART NO.	BUTTON COLOR	IMAGE COLOR
BTD-(x)-S-N-WH-	30-00388-01	WHITE	BLACK
BTD-(x)-S-N-GY-	30-00388-03	GRAY	BLACK
BTD-(x)-S-N-LA-	30-00388-04	LIGHT ALMOND	BLACK
BTD-(x)-S-N-BK-	30-00388-05	BLACK	WHITE
BTD-(x)-S-N-IV-	30-00388-07	IVORY	BLACK
BTD-(x)-S-N-RD-	30-00388-10	RED	WHITE

NOTES:

- 1. HLI SOLUTIONS, INC. TO PROVIDE IMAGE SOFTWARE FILE (*.ai OR *.EPS).
- 2. POSITION IMAGE ON BUTTON AS SHOWN -CENTERED TEXT SHOWN AS REF.
- 3. IMAGE TO BE FREE OF SMEARS, SMUDGES AND FOREIGN MATERIALS.

HLI SOLUTIONS, INC

WEIGHT:

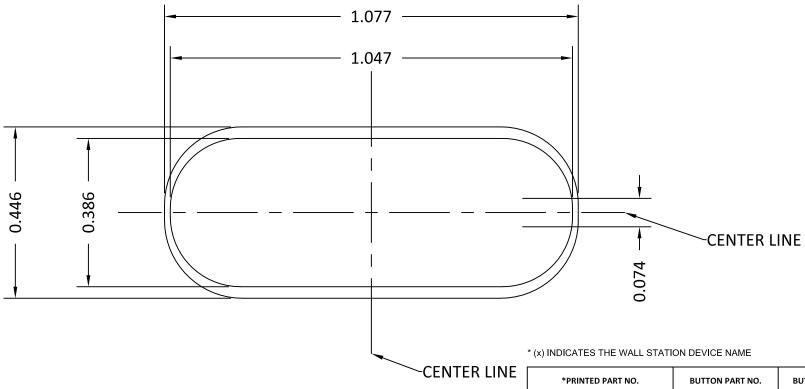
TITLE

BUTTON LABELED

DWG NO 30-00388-xx_	REV A	
-		

SHEET 1 OF 1

BTD-C-L-N-(x)-CT-



*PRINTED PART NO.	BUTTON PART NO.	BUTTON COLOR	IMAGE COLOR
BTD-(x)-L-N-WH-	30-00419-01	WHITE	BLACK
BTD-(x)-L-N-GY-	30-00419-03	GRAY	BLACK
BTD-(x)-L-N-LA-	30-00419-04	LIGHT ALMOND	BLACK
BTD-(x)-L-N-BK-	30-00419-05	BLACK	WHITE
BTD-(x)-L-N-IV-	30-00419-07	IVORY	BLACK
BTD-(x)-L-N-RD-	30-00419-10	RED	WHITE

NOTES:

- 1. HLI SOLUTIONS, INC. TO PROVIDE IMAGE SOFTWARE FILE (*.ai OR *.EPS).
- 2. POSITION IMAGE ON BUTTON AS SHOWN -CENTERED TEXT SHOWN AS REF.
- 3. IMAGE TO BE FREE OF SMEARS, SMUDGES AND FOREIGN MATERIALS.

HLI SOLUTIONS, INC

TITLE

BUTTON LABELED

SIZE	DWG NO
Α	30-00419-xx_

REV A

SCALE: WEIGHT: SHEET 1 OF 1