



MediMode™

Multi-Function Recessed Patient Room Light

Current 🗐



MEDIMODE PATIENT BED LIGHT



PRODUCT OVERVIEW

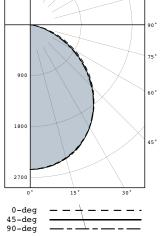
MediMode is a multi-function lighting solution for the patient environment. Twin, indirect optical compartments deliver low-glare illumination for the patient while the center compartment can be activated to deliver an average of 100+ footcandles across the bed surface for critical examinations. An optional full lensed door is available to provide further sealing and to simplify cleaning.

APPLICATIONS

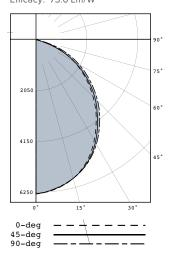
- Patient Rooms
- Pre-and Post-Op Areas
- Emergency Room Examination
- Physician's Examination

CANDELA PLOT

Ambient-Reading Report No.: 16.03364 Model No.: MDM24-9-30-G-120-HLDA Lumens: 6263 Input Watts: 95.1 Efficacy: 65.9 Lm/W



Examination (includes Ambient/Reading) Report No.: 16.03363 + 16.03364 Model No.: MDM24-9-30-G-120-HLDA Lumens: 14, 191 Input Watts: 189.1 Efficacy: 75.0 Lm/W



FUNCTIONS



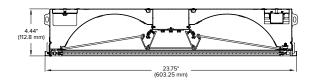


Ambient-Reading

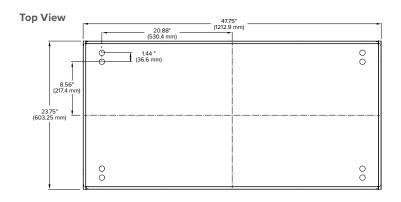
Examination

DIMENSIONS

Cross Section



Note: Dimensions shown are for MDM24 Grid model with HLDA door option. Refer to product specification sheet for the dimensions of other models.



Current 🐵

currentlighting.com/lifeshield

© 2022 HLI Solutions, INC. All rights reserved. Information and specifications subject to change without notice. All values are design or typical values when measured under laboratory conditions.