

LED-40W-HL-HV Series

Hazardous Location, High Voltage Input LED Drivers



Rev 8-29-2017

Electrical Specifications

Input Voltage Range:	347-480 Vac Nom. (312-528 V Min/Max)
Frequency:	50/60 Hz Nom. (47-63 Hz Min/Max)
Power Factor:	>0.90 @ >60% load 347V, >80% load 480V
Inrush Current:	<30.0 Amps max @ 480Vac, full load, cold start 25℃
Input Current (Max):	0.15 Amps typical @ 347Vac, 60 Hz, full load
Maximum Power:	40W
Current Accuracy:	± 3% Over input line variation
THD:	≤20% @ any load, 347V/480V
Leakage Current:	600 μA Typical
Hold Up Time:	Half Cycle
Load Regulation:	± 4%

Protections

Over-voltage	Output
Over-current	Output
Short Circuit	Auto Recovery

Environmental Specifications

Max Case Life Temp: (5 year warranty)	75°C
Maximum Case Temp (UL):	90°C
Minimum Starting Temp:	-30°C
Storage Temperature:	-40°C to +85°C
Humidity:	5% to 95%
Cooling:	Convection
Vibration Frequency:	5 to 55 Hz/2g, 30 minutes
Sound Rating:	Class A
MTBF @ 40°C:	482,000 Hours at full load, per MIL-217F Notice 2
EMC:	FCC 47CFR Part 15 Class A compliant
Weight:	12.9 oz (364 g)

- Total Power: 40 Watts
- Input Voltage: 347-480 Vac Nom.
- Constant Current & Constant Voltage with Isolation
- UL Dry & Damp Location Rated
- IP66
- High Power Factor
- UL Type HL rated for Hazardous Locations, with V5A Case and internal thermal protection
- Black Magic Thermal Advantage[™] Plastic Housing

Dimming Option:

"-D" 0-10V & Resistance dimmable models include an extra two wires +Purple/-Gray on the output side. "-D" Compatible with most quality 0-10V wall dimmers. See page 3.

Note:

LED drivers are designed and intended to operate LED loads only. Non-LED loading may be outside the specified design limits of our LED drivers, and therefore cannot be covered by any warranty. If you desire to use our LED drivers to operate non-LED loads please contact us to discuss compatibility.





Constant Current Models

Model	Output Current (mA ±5%)	Output Voltage Range (Vdc)	Max Output Power (W)	Typical Efficiency
LED40W-130-C0300-HL-XY-HV	300	44-130	39.0	86%
LED40W-114-C0350-HL-XY-HV	350	38-114	39.9	86%
LED40W-100-C0400-HL-XY-HV	400	33-100	40	85%
LED40W-089-C0450-HL-XY-HV	450	30-89	40	85%
LED40W-072-C0550-HL-XY-HV	550	24-72	39.6	84%
LED40W-057-C0700-HL-XY-HV	700	20-57	40	83%
LED40W-048-C0830-HL-XY-HV	830	16-48	39.8	83%
LED40W-045-C0900-HL-XY-HV	900	16-45	40	83%
LED40W-040-C1000-HL-XY-HV	1000	13-40	40	82%
LED40W-036-C1100-HL-XY-HV	1100	12-36	39.6	82%
LED40W-030-C1400-HL-XY-HV	1400	10-30	42	82%
LED40W-024-C1670-HL-XY-HV	1670	8-24	40	82%
LED40W-022-C1820-HL-XY-HV	1820	7-22	40	82%
LED40W-018-C2200-HL-XY-HV	2200	6-18	39.6	81%
LED40W-015-C2680-HL-XY-HV	2680	5-15	40	81%
LED40W-013-C3080-HL-XY-HV	3080	4-13	40	81%
LED40W-012-C3330-HL-XY-HV	3330	4-12	40	81%
LED40W-010-C4000-HL-XY-HV	4000	3-10	40	81%
LED40W-009-C4450-HL-XY-HV	4450	3-9	40	80%

-X indicates lead options. B for bottom leads, S for side leads. -Y indicates dimming options are available. See options. Blank = fixed current output

Constant Voltage Models

Model	Output Voltage (Vdc ±5%)	Output Current Range (mA)	Max Output Power (W)	Typical Efficiency
LED40W-009-HL-X-HV	9	1113-4450	40	82%
LED40W-010-HL-X-HV	10	1000-4000	40	83%
LED40W-012-HL-X-HV	12	825-3330	40	83%
LED40W-013-HL-X-HV	13	770-3080	40	84%
LED40W-015-HL-X-HV	15	670-2680	40	84%
LED40W-018-HL-X-HV	18	550-2200	39.6	84%
LED40W-022-HL-X-HV	22	455-1820	40	85%
LED40W-024-HL-X-HV	24	418-1670	40	85%
LED40W-030-HL-X-HV	30	350-1400	42	85%
LED40W-036-HL-X-HV	36	275-1100	39.6	85%
LED40W-040-HL-X-HV	40	250-1000	40	85%
LED40W-045-HL-X-HV	45	225-900	40	85%
LED40W-048-HL-X-HV	48	208-830	39.8	85%
LED40W-057-HL-X-HV	57	175-700	40	85%
LED40W-072-HL-X-HV	72	138-550	39.6	85%
LED40W-089-HL-X-HV	89	113-450	40	86%
LED40W-100-HL-X-HV	100	100-400	40	86%
LED40W-114-HL-X-HV	114	75-350	39.9	86%
LED40W-130-HL-X-HV	130	75-300	39.0	87%

Class 2: US/Canada



currentlighting.com

© 2022 HLI Solutions, Inc. All rights reserved. Information and specifications subject to change without notice. All values are design or typical values when measured under laboratory conditions.

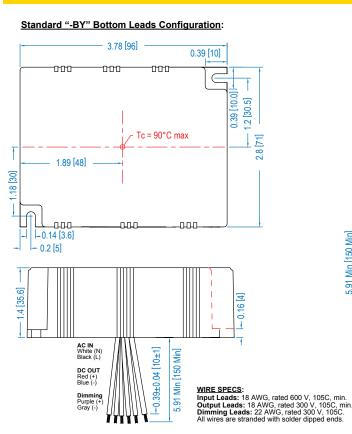


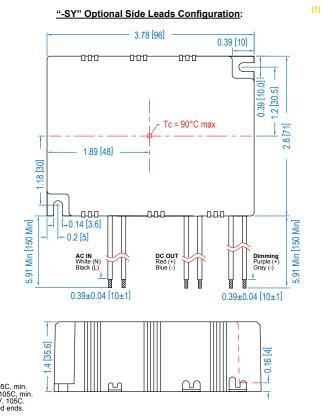
LED-40W-HL-HV Series



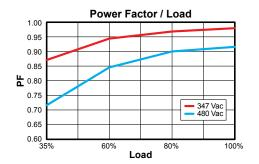
Hazardous Location, High Voltage Input LED Drivers

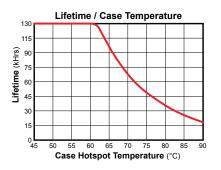
Dimensions

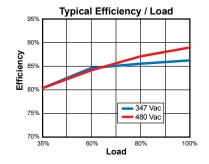




Power Characteristics







Safety Cert.	Standard
UL/CUL	UL8750
CSA	22.2
CE	EN61347
EMC Standard	Notes
EN55015	
EN61000-3-2	> 80% Rated Power
EN61000-3-3	Class C
FCC, 47CFR Part 15	Class A
EN6100-4-5	3KV L-N, 8/20 µsec Surge Protection

UL Conditions of Acceptability

See website for additional information

Note: The area under the life-temperature curve represents where the driver has highly reliable operation within specification. Driver performance may drift out of published specifications as the hours of operation exceed the curve at a given temperature. Higher operating temperatures increase the chances of a failure to function. Other electrical, mechanical and environmental factors affect driver lifetime but are not represented in this calculation.



currentlighting.com

© 2022 HLI Solutions, Inc. All rights reserved. Information and specifications subject to change without notice. All values are design or typical values when measured under laboratory conditions



LED-40W-HL-HV Series

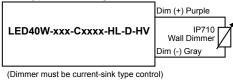


Hazardous Location, High Voltage Input LED Drivers

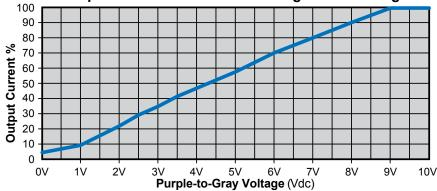
"-D" Option: 0-10VDC and Resistance Dimming

Parameters	Minimum	Typical	Maximum
Source Current out of 0-10V Purple Wire	0 mA		2 mA
Absolute Voltage Range on 0-10V (+) Purple Wire	-2.0 V		+15 V

"-D" Typical Dimming Circuit



Output Current / 0-10VDC Dimming Control Voltage



Notes:

- 1. D dimmable version comes with an extra two wires on the output side: +Purple/-Gray.
- 2. Compatible with most 0-10V dimmers. Recommended dimmer is Leviton IP710 or equivalent.
- 3. D & D3 dimmable versions are not intended to dim below about 5% @ 0V or 10% @ 1.0V.
- 4. Output will be 100% with Purple/Gray open and minimum with Purple/Gray Shorted.